

HIPOT ANALYZER MODEL 19055/19055-C

Chroma 19055 Series Hipot Analyzers are designed for Hipot tests and analyses.

19055 Series has 500VA rating and AC output up to 5kV/100mA which complies with EN50191 requirements. (Please refer to the application notes for detail information.)

In addition to AC/DC/IR tests, 19055-C is equipped with a new measurement technology

- Corona Discharge Detection (CDD) that can detect the following via Discharge Level Analysis (DLA) test mode.
- Corona discharge Start Voltage (CSV)
- Flashover Start Voltage (FSV)
- Breakdown Voltage (BDV)

As to Contact Check during Hipot test, Chroma 19055 Series is equipped with a new function of High Frequency Contact Check (HFCC) besides Open Short Check (OSC). By conducting Contact Check during Hipot test, it can increase the test reliability and efficiency significantly.

For convenience use, Chroma 19055 has a large LCD screen for operation and judgment. In addition, the GFI human protection circuit and Floating safety output prevent the operators from electrical hazard. Other subsidiary functions including programmable voltage, time parameters, current limit, and etc. can enhance the test reliability and product quality as well as prevent the defected products from passing quality verification.

Applications

Motor: Chroma 19055 Series with 500VA output rating can be used to test and analyze the withstand voltage of high power and leakage current for products like motor stators and rotors with high parasitic capacitance. Corona detection can be used for turn-to-turn or turn-to-ground test to avoid winding insulation failure from corona discharge.

Transformer: If corona discharge is happened in the primary side of a transformer under normal usage, it could cause the adjacent components to be damaged. Chroma 19055-C provides the function of Corona Discharge Detection (CDD) which can improve the product quality.

High Voltage Capacitor, Photocoupler &

Insulation Material: If any gaps, voids or impurities appeared during molding in the manufacturing process, the insulation capability may be affected. The Corona Discharge Detection (CDD) equipped by 19055-C is able to detect the occurrence of corona discharge and enhance the product quality. With this CDD function, R&D engineers are able to analyze the products for the components with poor insulation and improve their quality.

Hipot Analyzer

MODEL 19055/19055-C

Functions:

- Hi-Pot
 - AC 5kV/100mA (4kV/120mA)
 - DC 6kV/25mA
- Insulation
 - 5kVmax
 - 1M Ω ~50G Ω

Key Features:

- 500VA output rating
- Floating output complies with EN50191
- Corona Discharge Detection (CDD, option)
- Flashover detection
- Discharge Level Analysis (DLA)
- Open Short Check (OSC)
- ☐ High Frequency Contact Check (HFCC)
- Ground fault interrupt
- Standard RS232 interface
- Option GPIB & HANDLER interface
- Key lock function
- Programmable voltage & test limit
- CE mark







DIFLECTRIC WITHSTAND TEST - BREAKDOWN / FLASHOVER / CORONA DISCHARGE DETECTION

What does dielectric withstand fail mean? Most of the regulations state: "During the test, no flashover or breakdown shall occur." Nowadays, the study of insulation failure and electrical discharge has been very important in insulation materials and high voltage components. Because electrical discharge and insulation capability are interrelated, discharge level detection is not only a safety issue but also crucial to product quality. Electrical discharge can be categorized into 3 groups which are Corona discharge, Glow discharge and Arc discharge according to the material discharge characteristic.

Corona Discharge: When two electrodes withstand higher voltage, the electrical field becomes stronger. If the strength of electrical field produced by the current is greater than the ionization potential of air, there will be temporary ionization of air on the surface of insulation material, and visible light and temperature rise around the discharge area. Long term corona discharge and temperature rising may cause Qualitative Change of material, insulation deterioration, and finally insulation failure. Figure 1 shows the discharge of corona. Corona discharge is a high frequency phenomenon which can be detected by high frequency measurement.

Glow Discharge and Arc Discharge: When high voltage applies to an insulation material, its inner and surface part might have electrical discharge. High voltage might make the insulation material lose its insulation capability and cause transient or discontinuous discharge which could form a carbonized conductive path and lead to product damage. Flashover/Arc discharge cannot be detected by monitoring leakage current only. The change rates of test voltage or leakage current are monitored to screen out the defected products. Flashover detection is one of the most indispensable test items for electrical safety test.

For different electrical discharge characteristics, Chroma 19055 Series provides discharge level analysis including Corona discharge detection (19055-C only), ARC/Flashover detection and breakdown detection. These functions are the best tools for research and quality assurance.




Figure 1: Corona Discharge

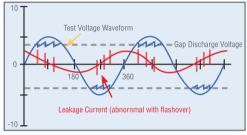


Figure 2: Flashover Waveform

CONTACT CHECK — HIGH FREQUENCY CONTACT CHECK (HFCC, PATENT PENDING) & OPEN SHORT CHECK (OSC, PATENT:254135)

OSC function can check if there is any Open (bad connection) or Short (DUT short circuited) occurred during test. If a DUT is open circuit during test, the unit might be misjudged as a good one. If a DUT has short circuit, OSC function can filter it out to diminish the damage to fixture and save the test cost.

In general, products under Hi-pot test have capacitance (C_x). C_x could be tens of pF to several μ F in normal condition. When the circuit connection is interrupted, a small capacitance (Cc in Figure 3.2) will be formed on the broken interface that is usually lower than 10pF. It makes the entire capacitance of the product lower than normal value. The capacitance of a product may be higher than normal when the product is short-circuited or near short circuit. Thus the high/low limit of capacitance variation can be used to identify the short circuit problem.

HFCC (High Frequency Contact Check) is a new measurement technology for contact check. HFCC is able to be performed with AC/DC Hipot test simultaneously. Its test frequency is 1MHz which greatly improves the accuracy of contact check and production efficiency.

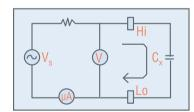


Figure 3.1 ; Normal Condition

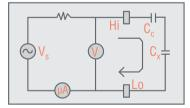


Figure 3.2 : If Circuit opened : Cm = Cc * Cx / (Cc + Cx) << Cx

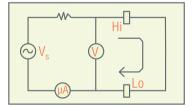


Figure 3.3 ; If circuit shorted : Cm >> Cx

DISCHARGE LEVEL ANALYSIS (DLA)

Dielectric withstanding voltage of passive component depends on the insulation material and manufacturing processes. To improve insulation ability, discharge level should be defined and analyzed including Corona discharge, Flashover and Breakdown level. Chroma 19055 has added Discharge Level Analysis mode (DLA) which let users to program start voltage, ramp time, steps, limits and so on for analysis.

Discharge Level Analysis (DLA) has three levels of judgment: Corona limit, ARC/Flashover limit and high limit for breakdown. DLA mode will show the withstanding voltage depending on the different level of limit set. The limits are Corona discharge Start Voltage (CSV), Flashover Start Voltage (FSV), and Breakdown Voltage (BDV). R&D and QC personnel are able to improve the insulation by data collection and analysis of discharge voltage.

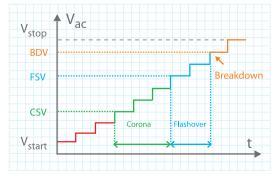


Figure 4: Discharge Level Analysis (DLA)

www.valuetronics.com

OPERATOR PROTECTION - FLOATING OUTPUT / GROUND FAULT INTERRUPT (GFI)

The purpose of electrical safety test is to protect the product users. Also the operators need to be protected by the test equipments during operation. Chroma 19055 has two mechanisms to protect the operators: Floating output and GFI (Ground Fault Interrupt.)

For operator's safety when manipulating the tester, Chroma has developed a brand new technology - Floating output circuit that complies with EN50191 Equipment Safety Standard. When in Floating output state, no matter which Hipot test terminal the operator touches, the earth leakage current is lower

than 3.5mA and the operator won't be injured by the electricity.

GFI (Ground Fault Interrupt) is another human protection circuit developed by Chroma. When the current difference iH (i1-i2) between i and i detected by current meters A and A₂ is too high, the GFI device will cut off the power immediately to protect the human body from electrical shock. It is not only compliant to the safety standards but also a safeguard for test personnel.

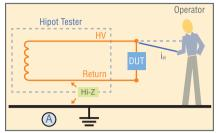


Figure 5: Floating output

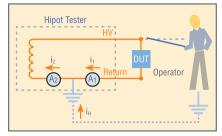


Figure 6: GFI

APPLICATIONS

CORONA DISCHARGE DETECTION (CDD)

Transformer: If the primary side of a transformer has improper insulation, such as in Figure 7.1, the primary winding may suffer from corona discharge. The insulation capability would be decreased if the primary side components are in corona discharge state for a long term use. For

instance, most of the power transformers reserve an auxiliary coil for other circuits to use in the primary side as shown in Figure 7.2. When it is used under Vp=750V for a long time and if the manufacturing process was bad such as bad insulating tape or bad tubing, it would cause corona discharge to occur continuously. The insulation capability of primary winding would be affected and burned out at last due to the enameled carbonization.

Motor: Rotating machinery such as industrial motor or electric vehicle motors

Figure 7.1: Corona

Figure 7.2: Primary winding fail cause insulation failure

are often used for long hours and under the environment with large variation in temperature and humidity, high durability and reliability are most required. Temperature and humidity are also the key factors to influence the insulation capability. If corona discharge occurs in turn-to-turn or turn-toground, it would cause the temperature to rise for a long time and material qualitative change, and lead to

insulation deterioration. Adding corona discharge detection to Hipot test will improve the quality requirement on insulation, and it also helps to find out the product with poor insulation earlier to reduce defect rate due to long-term use.

DISCHARGE LEVEL ANALYSIS FOR CAPACITOR / PHOTOCOUPLER / INSULATION MATERIAL

Discharge level analysis is often used to verify the high voltage capacitors, safety capacitors, photocouplers and insulation materials. When there are gaps or voids caused by the manufacturing process in the insulation medium, different electric fields will be formed and corona will be created once the Hipot test is conducted. The medium would change when such situation continues for a long time and quality issue would appear due to bad insulation.

Chroma 19055 Series Hipot Analyzers have the functions of Corona Discharge Detection (CDD) to detect the corona discharge and Discharge Level Analysis to find the CSV, FSV and BDV. They are capable of providing useful data to verify the product insulation capability and increasing the reliability of manufacturing.



Figure 8: Corona discharge in motor

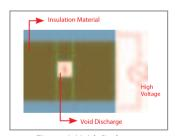



Figure 9: Void discharge



1. Power Switch

2. Stop key

3. Start key 4. Function keys 7. Local Key

8. Data entry keys/program keys

9. Indicator

10. HV1 / HV2 11. RTN/LOW

17

15 16

20

12. HV1 / HV2 (rear)

12

13. RTN/LOW (rear)

14. RS232 Interface

15. ARC signal monitor

16. Corona signal monitor

21

17. USB interface

18. GPIB interface (option)

19. Power inlet

18

20. Handler interface

21. Interlock

5. Menu key www.ซลเนetronics.com

SPECIFICATIONS		
Model		19055 / 19055-C
Mode		ACV / DCV / IR
Withstanding Voltage	Test	
Output Voltage		AC: 0.05 ~ 5kV, DC: 0.05 ~ 6kV
Load Regulation		1% of setting + 0.5% full range
Voltage Accuracy		1% of setting + 0.5% full range
Voltage Resolution		2V
Cutoff Current		AC 5kV/100mA(4kV/120mA); DC:25mA
Current Accuracy		1% of setting + 0.5% full range
Current Resolution		AC:1 μ A, DC:0.1 μ A
Output Frequency		50Hz / 60Hz
Test/Ramp/Fall/Dwell Time		$0.3 \sim 999$ sec., continue / $0.1 \sim 999$ sec., off / $0.1 \sim 999$ sec., off / $0.1 \sim 999$ sec., off
Wtaveform		Sine wave
Insulation Resistance	Test	
Output Voltage		DC: 0.05 ~ 5kV
Voltage Resolution		2V
Voltage Accuracy		1% of setting + 0.5% full range
IR Range		$1M\Omega \sim 50G\Omega$
Resistance Resolution		0.1ΜΩ
Resistance Accuracy	>1kV	$1M\Omega \sim 1G\Omega: \pm 3\%$ of reading $+$ 0.1% of full range, $1G\Omega \sim 10G\Omega: \pm 7\%$ of reading $+$ 2% of full range, $10G\Omega \sim 50G\Omega: \pm 10\%$ of reading $+$ 1% of full range,
	≧ 500V ≦ 1kV	0.1 M $\Omega\sim 1$ G $\Omega:\pm 3\%$ of reading $+0.1\%$ of full range, 1 G $\Omega\sim 10$ G $\Omega:\pm 7\%$ of reading $+2\%$ of full range, 10 G $\Omega\sim 50$ G $\Omega:\pm 10\%$ of reading $+1\%$ of full range,
	<500V	$0.1M\Omega \sim 1G\Omega: \pm 3\%$ of reading + $(0.2*500/Vs)\%$ full range
Flashover Detection		
setting Mode		Programmable setting
Detection Current		AC: 20mA;DC: 10mA
Contact Check Function	on	
HFCC		High frequency contact check
OSC (open/short check)		600Hz, 0.1s
Electrical Hazard Prot	ection Function	
Floating output design		Leakage current < 3 mA
Fast Output Cut-off		0.4ms after NG happen
Ground Fault Interrupt		0.5mA \pm 0.25mA AC, ON/OFF
Panel Operation Lock		Present password
Interlock		YES
GO/NG Judgment Window		GO: Short sound, Green LED; NG: Long sound, Red LED
Memory Storage		100 sets, max. 50 steps per set
Interface		
RS232, Handler interfac	e (Standard), GPIB interf	ace (Optional).
General		
Operation Environment		Temperature: 0° C ~ 45° C, Humidity: 15% to 95% R.H@ ≤ 40° C
Power Consumption		500VA
Power Requirements		90~132Vac or 198~264Vac, 47~66Hz
Dimension (HxWxD)		130x430x500 mm/5.12x16.93x19.69 inch
VA/-:		

All specifications are subject to change without notice. Please visit our website for the most up to date specifications.

ORDERING INFORMATION

19055 : Hipot Analyzer AC/DC/IR **19055-C :** Hipot Analyzer AC/DC/IR (with Corona discharge detection)

A190301: 8 HV Scanning Box **A190344:** HV Gun (SP02)

A190356: GPIB Interface
A190702: 40kV HV Test Probe

A190708: ARC (Flashover) Verification Fixture

Approx. 20kg/44.09 lbs

Developed and Manufactured by :

CHROMA ATE INC. 致茂電子股份有限公司

HEADQUARTERS 66 Hwaya 1st Rd., Kueishan Hwaya Technology Park, Taoyuan County 33383, Taiwan Tel: +886-3-327-9999 Fax: +886-3-327-8898

http://www.chromaate.com

CHINA CHROMA ELECTRONICS (SHENZHEN) CO., LTD. 8F, No.4, Nanyou Tian An Industrial Estate, Shenzhen, China PC: 518052 Tel: +86-755-2664-4598 Fax: +86-755-2641-9620 JAPAN CHROMA JAPAN CORP. 472 Nippa-cho, Kouhoku-ku, Yokohama-shi, Kanagawa, 223-0057 Japan Tel: +81-45-542-1118 Fax: +81-45-542-1080 http://www.chroma.co.jp

E-mail: info@chromaate.com

U.S.A.
CHROMA SYSTEMS
SOLUTIONS, INC.
19772 Pauling, Foothill
Ranch, CA 92610
Tel: +1-949-600-6400
Fax: +1-949-600-6401
http://www.chromausa.com
E-mail: sales@chromausa.com

EUROPE CHROMA ATE EUROPE B.V. Morsestraat 32, 6716 AH Ede, The Netherlands Tel: +31-318-648282 Fax: +31-318-648288 http://www.chromaeu.com E-mail: sales@chromaeu.com Worldwide Distribution and Service Network